

INSTRUCTION SHEET FOR TOOL NO. 742K, 742, 743, 744, 745



JIMS HARDWARE ORGANIZERS

These "JIMS Hardware Organizers" are for use on the following:

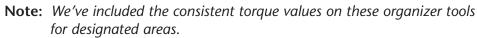
No. 742 - Cam Chest 1999-2013 Twin Cam Models.

No. 743 - Primary housing; 1970 to present Big Twins

No. 744 - Top End; 1999 to present Twin Cams

No. **745** - Transmission; Cruise Drive 6-speeds (2006 & later Dynas, and 2007 to present Big Twins)

No. **742K** - Complete Kit



All other areas have variable torque values and torque sequences. Refer to your H-D Service Manual.

JIMS hardware organizers are also handy for applying thread locker to hardware. **See Fig 1**



Performance Parts For Harley-Davidson Motorcycles


555 DAWSON DRIVE, CAMARILLO, CA 93012 PHONE 805-482-6913 • FAX 805-482-9224

No.742-IS



REV N/C 3-13

INSTRUCTION SHEET FOR TOOL No. 742K, 742, 743, 744, 745



JIMS HARDWARE ORGANIZERS

These "JIMS Hardware Organizers" are for use on the following:

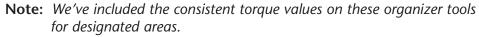
No. 742 - Cam Chest 1999-2013 Twin Cam Models.

No. 743 - Primary housing; 1970 to present Big Twins

No. 744 - Top End; 1999 to present Twin Cams

No. **745** - Transmission; Cruise Drive 6-speeds (2006 & later Dynas, and 2007 to present Big Twins)

No. 742K - Complete Kit



All other areas have variable torque values and torque sequences. Refer to your H-D Service Manual.

JIMS hardware organizers are also handy for applying thread locker to hardware. **See Fig 1**



Performance Parts For Harley-Davidson Motorcycles